

How to Activate receipt of notifications by trademark holders

12/06/2015

Version 1.0



Table of Contents

1. Introduction	3
2. How to activate receipt of NORN by	ر Trademark Holders



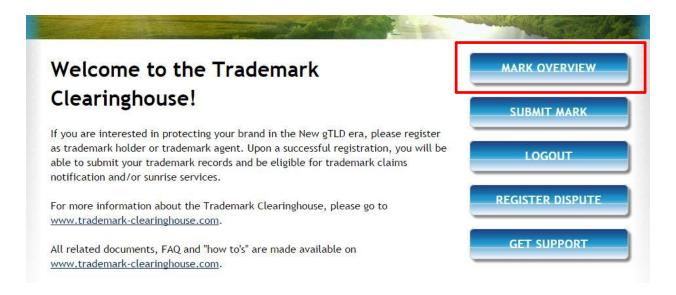
1. Introduction

This guide will provide Trademark Agents the guidelines on how to activate receipt of NORN notifications and ongoing notifications by trademark holders. When this option is active, copies of Notifications of Registered Names (NORN) messages and Ongoing Notifications messages will be sent to the email address of the mark holder.



2. How to activate receipt of notifications by Trademark Holders

Click on MARK OVERVIEW:

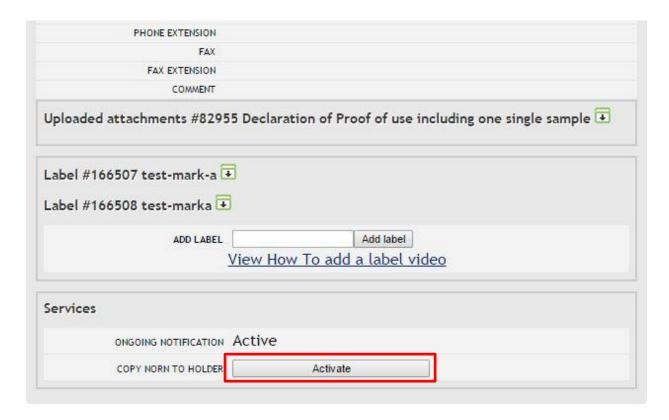


In the tab "Marks", click on the mark for which you wish that NORNs and ongoing notifications are sent directly to the trademark holder:





At the bottom of the page, in the "Services" section, Click on Activate (Copy NORN to holder):

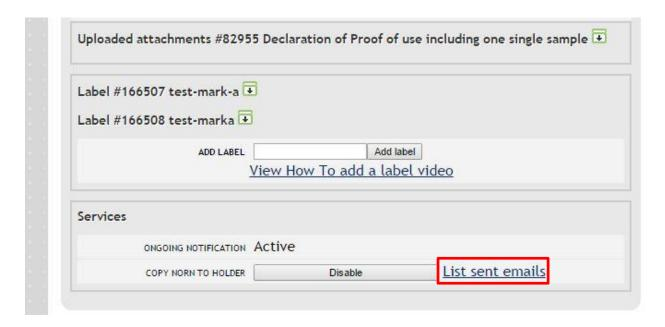


Click on OK to confirm that you wish to activate the "Copy NORN to Holder" service. Please note that the amount of \$10 will be withdrawn from your account:





The function is now active (you can click on "Disable" when you wish to stop this function). To obtain the list of emails sent to trademark holder, click on "List sent emails":

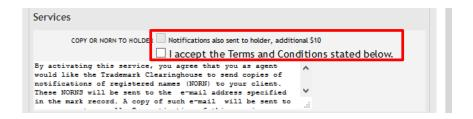


Emails sent to holders can be searched using the following form. Complete the fields, and click on Search:





Receipt of notifications by trademark holders can also be activated immediately when submitting a mark record by accepting the terms and conditions in the "services" section of the mark record and checking the box next to "Notifications also sent to holder":



The additional fee of \$10 will be visible on the checkout page.